Appendix five: publication five

PEACOCK, S., MURRAY, S., DEAN, J., BROWN, D., GIRDLER, S. and MASTROMINICO, B., 2012. Exploring tutor and student experiences in Online Synchronous Learning Environments in the Performing Arts. *Creative Education*. vol. 3, no. 7, pp. 1269-1280.

Aim of the paper

The paper explored whether, and in what ways, OSLEs support learning in the performing arts in blended learning programmes through the tutor and student lens.

Accessed online and/or downloaded	Citations	Impact factor of journal
989 downloads 2,435 views (Information provided on journal website at: http://www.scirp.org/journal/Home.aspx?IssueID=2305)	2 citations (Information provided on journal website at: http://www.scirp.org/journal/papercitationdetails.aspx?PaperID=24845&JournalID=136	Google impact factor of 0.49.

Approval from publisher for inclusion in PhD

Provided by Judy Liu CE Editorial Office Scientific Research Publishing 07/06/2013

Background to the Research Project basis of the publication

Title

An exploration of learner and tutor experience in using online synchronous learning environments across disciplines within the School of Drama and Creative Industries.

Aim of the Research Project

To investigate whether, and in what ways, tutors and learners engage with online synchronous learning environments (OSLEs) such as Wimba and Illuminate to further understandings of the role of OSLEs in learning.

The Research Team

I was the lead researcher supported by Dr. Murray. The tutors were Mr J Dean; Mr D Brown; Mr S T Girdler, and Ms B Mastrominco.

Date research undertaken

The project was conducted between October 2009 and June 2010 with a further year for dissemination and writing of the final report.

Affiliation

Funded by: UK PALATINE, the Higher Education Academy Subject Centre for Dance, Drama and Music

Overview

By 2009, it was apparent that QMU was implementing heavily blended professional programmes, many of which resulted in students and tutors spending very little, if any time, f2f. Many learners in the health professions were on extensive work-practice placements, often as a requirement by professional bodies, gaining working experiences in locations such as hospitals in the Highlands and Islands. Business and drama students were spending extensive amounts of time in work environments to improve employability. At the same time, tutors, balancing lifework commitments, were often removed from the physical campus. In order to bridge the 'distance gap' and retain contact with their learners, tutors were exploring synchronous online learning options such Skype and equivalents. The drama department, frequently early adopters of learning technologies, was spearheading such initiatives.

The project focused on three programmes where the OSLE was being used for master's supervision, the provision of feedback on rehearsals, and pastoral support. The last two of these cases were at undergraduate level and, the first, at postgraduate. Data were collected through online questionnaires, online interviews and video diaries. An iterative process was undertaken similar to other publications in this thesis (one and three and the sister publication for four).

I introduced and supported the academic staff when using the OSLE. Dr Murray and I designed the inquiry process. Dr Murray conducted the interviews and Dr Murray and I analysed the data to facilitate cross-checking. In the second phase of the analysis, I re-visited the data and looked for key themes that resonated with the three elements of the CoIF.

Shared outputs of the inquiry process (dissemination)

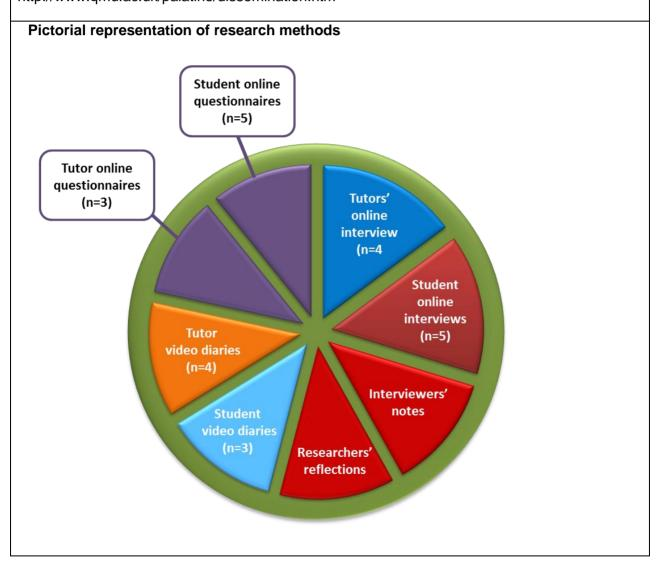
Project blog

https://eportfolio.qmu.ac.uk/viewasset.aspx?oid=132235&type=blog

Project website

http://www.gmu.ac.uk/palatine

Throughout the project there were on-going presentations to the learning technology community and the subject specific community (drama and performing arts). These are detailed at: http://www.gmu.ac.uk/palatine/dissemination.htm



Authors' contributions to submitted publication five			
55% by Susi Peacock	I was the lead author establishing the structure of the article, contributing to the literature review on e-learning and the CoIF, drafting the paper, writing the discussions, and the conclusion. I also provided feedback on the method and data analysis sections.		
40% by Dr Murray	Dr Murray drafted the sections on system, method and data analysis and the literature review on e-learning. She provided feedback on all of the other sections of the paper.		
5% by Mr Dean, Mr Brown, Mr Girdler and Ms Mastrominico	The tutors provided feedback on the paper.		
Signatures			
Susi Peacock	Jusi Pearode	03/04/2015	
Dr S Murray	J- Muray	05/05/2015	
Mr J Dean	224	13/04/2015	
Mr D Brown	houp/flow	7-4-15	

S. PEACOCK ET AL.

Mr S T Girdler	Simpontander	07/04/2015	
Ms B Mastrominico	Grove Mostrousice	13/04/2015	



Exploring Tutor and Student Experiences in Online Synchronous Learning Environments in the Performing Arts

Susi Peacock¹, Sue Murray¹, John Dean², Douglas Brown³, Simon Girdler², Bianca Mastrominico²

¹Centre for Academic Practice, Queen Margaret University, Edinburgh, UK

Division of Media, Communication and Performing Arts, Queen Margaret University, Edinburgh, UK Salzburg University, Salzburg, Austria

Email: speacock@qmu.ac.uk, smurray@qmu.ac.uk, jdean@qmu.ac.uk, douglas.brown@sbg.ac.at, sgirlder@qmu.ac.uk, bmastrominico@qmu.ac.uk.

Received September 5th, 2012; revised October 2nd, 2012; accepted October 19th, 2012

High levels of student dissatisfaction and attrition persist in blended and online distance learning programmes. As students and tutors become more geographically dispersed with fewer opportunities for face-to-face contact emergent technologies like Online Synchronous Learning Environments (OSLEs) may provide an interactive, connected learning environment. OSLEs, such as Blackboard Collaborate and Adobe Connect, are web-based, computer-mediated communication programs typically using video and audio. This article reports the findings of an exploratory, nine-month study in the performing arts in which tutors used an OSLE for dissertation supervision, pastoral support and performance feedback. Garrison & Anderson's (2003) Community of Inquiry (COI) framework was used as the basis for evaluation of student and tutor experiences to explore in what ways learning could be supported when using the OSLE. Our findings indicate significant benefits of OSLEs including convenience, immediacy of communication and empowerment of learners, even for our rehearsal-based case study. For students, it was important to see and talk with each other (peers and tutors), share and discuss developing ideas and check understanding through the video and audio media. Tutors reported that OSLEs required them to re-think the design of the learning environment, re-visit how they facilitated discourse and re-examine their communication skills especially with regard to feedback on student performance. Technical limitations such as poor quality audio and video, lack of system robustness, and the need for turn-taking did impact on learning; however, it was accepted that OSLE-technology was improving, and rapidly so. Despite the limitations of the study, the evaluation using the COI framework demonstrated that learning had been supported and that use of an OSLE could support all three elements of the framework: social, cognitive and tutor presence. Also, it was apparent that the tutors and most of the students were extremely committed to using the OSLE believing it offered a lively, personal and dynamic learning space.

Keywords: Online Synchronous Learning Environment; Community of Inquiry; Virtual Classroom; Performing Arts

Introduction

10

11

12 13

14

15

16

17 18

19 20

21

Drivers for encouraging use of an online web-based environ-22 23 ment for synchronous communication such as Blackboard Collaborate, Adobe Connect and Skype within higher education are social, political, economic, and environmental (Laubach & 25 Little, 2009; Cornelius & Gash, 2012). The higher education student population in many countries, including the United 2.7 Kingdom, consists of a diverse demographic at any time in-28 cluding school leavers, distance learners, part-time learners and mature learners, as well as international students. All learners have competing demands on their time, such as work, family and/or caring commitments, which they need to manage along-33 side their studies. In addition, many learners are required to 34 undertake a work-practice placement as part of their higher education experience frequently involving being physically 35 36 located at a distance from their institution. Tutors within higher 37 education are also facing lifestyle changes, with many now 38 job-sharing or balancing professional and academic responsebilities, as well as supporting students based outwith their institution (full or part-time). These factors increase the challenge of maintaining learning support and communities of learners when either the students and/or the tutors are away from the institution. Appropriate and flexible methods of providing access to learning environments for this ever-changing, highly mobile student profile are thus essential. Traditional methods such as face-to-face lectures and seminars are, in many cases, no longer appropriate (Laubach & Little, 2009).

More sophisticated, flexible, robust and accessible learning

technologies such as managed learning systems, ePortfolios, wikis, blogs, e-assessment and e-submission systems are now widely embedded within the curriculum in the tertiary sector (Browne, Hewitt, Jenkins, Voce, Walker, & Yip, 2010). Predominately used for supporting information delivery and asynchronous communication in blended and distance learning environments, the advantages of these learning technologies have included: convenience and flexibility; enabling students to fit learning around work and external commitments; and affording learners more time to reflect when participating in online discussions about complex issues (JISCinfoNet, 2012). Sometimes

student engagement and interaction may increase with online

83

84

87 88

learning (Rogoza, 2007; Falloon, 2011). However, notable challenges persist. As demonstrated by the numerous case studies conducted in this field, use of online and blended learning environments can lead to: higher levels of student attrition; lower levels of engagement; limited motivation; student frustration 5 and feelings of isolation (Porto, 2006; Butler & Sullivan, 2007). This has resulted in many students avoiding heavily blended or completely online distance learning programmes and taking them only when there is no practical alternative (Porto, 2006; Rogoza, 2007; Butler & Sullivan, 2007; McBrien & Jones, 10 2009). Use of video conferencing has had some success in ad-11 dressing such issues but sophisticated, expensive equipment is 12 required as well as training and on-going support (Laubach & 13 Little, 2009; Abbass et al., 2011). Synchronous learning may offer a viable alternative especially with its focus on interaction 15 and emphasis on promoting student engagement in the learning process (Skylar, 2009; Falloon, 2011). It may be particularly 17 useful for those subject areas where communication through 18 speech and body language are required as in rehearsal-based 20 areas like performance arts.

This paper explores whether, and in what ways, OSLEs support learning in the performing arts in blended learning programmes. It also seeks to provide a snapshot of student and staff experiences of OSLEs. The evaluative tool used to frame the findings and discussions is the Community of Inquiry framework. The paper will be of interest to a wide ranging audience within the field of higher education in general such as, tutors, placement supervisors, subject mentors, educational technologists, staff developers, learning technologists, support staff, researchers, and also students. It is particularly relevant as OSLE-adoption moves from initial enthusiasts to institution-wide implementation (Falloon, 2011).

21 22

23

24

2.5

26

2.7

29

30

31

Background

Studies are emerging which report on the use of synchronous learning in higher education for both online distance and blended learning (Falloon, 2011). Much of this work has focused on 35 using chat-type tools within or outwith an institution's virtual 36 learning environment. However, as technologies have advanced, 37 more case studies and exemplars of using synchronous communication are appearing. Such technologies can provide an 39 40 online learning environment with audio and video functionality, as well as communication tools such as hand raising and voting, 41 and opportunities for group break-outs, creating an online class-42 43 room where communities of learners could thrive. This study focussed on embedding an online synchronous learning environment (OSLE) within blended learning programmes in the 45 subject area of performing arts.

What Is an Online Synchronous Learning Environment (OSLE)?

Typically an OSLE consists of hardware and software components which support auditory, visual and textual channels of communication through Voice over Internet Protocol (VoIP), as well as providing functionality to use digital materials for the purpose of sharing and discussing in a range of learning and teaching settings. For example, it is anticipated that an OSLE facilitates use of word processed documents, spread sheets, presentations, images, web-based materials and video recordings (see **Figure 1**). In most cases, due to technological limi-

tations, voice communication is not usually spontaneous but speakers must wait their "turn" to participate in the dialogue: the real-time communication is limited to one voice talking at a time. Carbonaro, King, Taylor, Satzinger, Snart and Drummond (2008) compared this with the Aboriginal sharing circle where a talking stick is used. An OSLE is accessed through Internet browsers such as Internet Explorer, Firefox, Chrome or Safari. The most commonly used commercial products for education are Blackboard Collaborate (which has recently brought together Illuminate and Wimba), Webex and Adobe Connect. Such tools have been developed with group collaboration in mind allowing multiple video feeds, shared workspaces (breakout rooms) and group decision-making tools like polling.

Online synchronous learning environments have been referred to as web conferencing, webinars, webcasting or virtual classrooms amongst others. Underlying such terms is the idea of providing a face-to-face classroom-like environment online (Chatterton, 2010). However, de Freitas and Neumann (2009) prefer the term "synchronous audiographic conferencing" which they consider to be more neutral. For the purpose of this study we use the term "OSLE" and define it to be:

a web-based, computer mediated communication (CMC) program, which enables any combination of learners, tutors, and subject experts to meet "virtually", in "real time", for the purpose of natural interaction and shared communication, in respect of a learning activity (Peacock, Murray, Girdler, Brown, Dean, & Mastrominico, 2011).

Our emphasis is on interactive learning rather than using these tools in a broadcast mode for presentations and transmission modes of teaching. We accept that the tools may be used in this way and in a broader way for e-administration, marketing (DiMaria-Ghalili, Ostrow, & Rodney, 2005), and research but this was not the focus of our study. However, like de Freitas and Neumann (2009), we accept that our proposed term, like those associated with learning with technology in general, is still very much "under discussion".

Online Synchronous Learning Environments in Higher Education

A wide variety of case studies investigating the use of OSLEs have emerged over the last few years. These are at both post and undergraduate levels and are typically in Canada

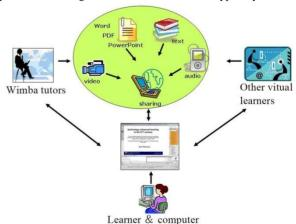


Figure 1. Example of communication opportunities via an OSLE.

95

67

75

76

(Abbass et al., 2011; Carbonaro, King, Taylor, Satzinger, Snart, & Drummond, 2008) Australia (Rushle & Loch, 2008) and the 2 United States (Abbass et al., 2011; DiMaria-Ghalili, Ostrow, &

Rodney, 2005; Laubach & Little, 2009; McBrien & Jones, 2009; Dammers, 2009). Such studies have focussed predominantly on supporting distance learners in remote geographic locations (Abbass et al., 2011; DiMaria-Ghalili, Ostrow, & Rodney, 2005) but blended learning examples are now appearing (Carbonaro, King, Taylor, Satzinger, Snart, & Drummond, 2008; Laubach 10 & Little, 2009; McBrien & Jones, 2009). There are also a few examples in which an OSLE is used to connect learning for 11 face-to-face and distance students. In such cases, some students 13 are situated physically with the tutor whilst others online are connected from either a different campus or from their home 14 (Laubach & Little, 2009). OSLE case studies are in subjects as 15 diverse as: psychotherapy (Abbas et al., 2011); nursing (Di-16 17 Maria-Ghalili, Ostrow & Rodney, 2005); education (McBrien 18 & Jones 2009); health (Carbonaro, King, Taylor, Satzinger, Snart, & Drummond, 2008; Valaitis, Akhtar-Danesh, Levinson, 19 & Skylar 2009, & Wainman, 2007); sociology (Laubach & Little, 20 2009); mathematics (Skylar, 2009); psychology (McBrien & 21 Jones, 2009); and music (Dammers, 2009). Usage is varied, ranging from online tutorials, seminars and lectures, to sup-23 porting mentoring, coaching and virtual office hours, as well as 2.4 providing access to guest speakers (Chatterton, 2010). 2.5

27

39

47

49

51

53

54

55

57

58

59

26 In the case studies mentioned previously, learners reported finding OSLEs very convenient, improving access to study, reducing travel time (and associated costs) and having envi-2.8 ronmental benefits (DiMaria-Ghalili,Ostrow & Rodney, 2005; Chatteron, 2010; Abbass et al., 2011; McBrien & Jones, 2009; Dammers, 2009). Critically, OSLEs were perceived to offer a friendlier, warm, sociable learning environment helping to alle-32 viate feelings of isolation commonly reported by students using 33 asynchronous environments. Learners particularly welcomed the opportunities for real-time visual interactive discussions 34 35 with tutors and peers which sometimes lead to the development of an online learning community (Porto, 2006; Chatteron, 2010; 37 Abbass et al., 2011; Carbonaro, King, Taylor, Satzinger, Snart, 38 & Drummond, 2008). Students liked the opportunities for im-40 mediate clarification and feedback resulting in improved understanding (DiMaria-Ghalili, Ostrow & Rodney, 2005; Ostrow & DiMaria-Ghalili, 2005; Olaniran, 2006; Skylar, 2009). Increa-42 sed learner arousal, motivation, participation, interaction and 43 engagement have been reported as well as improvements in 44 critical decision-making and reflective skills (Porto, 2006; Fal-45 loon, 2011; Abbass et al., 2011). Recording of sessions was 46 notable in supporting reflection and review at a time and pace convenient for learners (Carbonaro, 2008; Laubach & Little, 48 2009). Students also felt using the OSLE had improved technology skills (Skylar, 2009; Falloon, 2011) and confidence in 50 communication skills in a different media (Carbonaro, 2008). Such skills could be readily applied in the workplace (Ostrow & DiMaria-Ghalili, 2005).

However, many technical challenges remain with use of OSLEs. These are cited all too often in the case studies and include: poor access to appropriate, reliable equipment; firewalls limiting access to OSLEs; poor audio and video functionality because of time lag and poor and/or variable network connectivity; lack of institutional funding for appropriate equipment, software and support (Abbass et al., 2011; Laubach & Little, 2009; Butler & Sullivan, 2007; Falloon, 2011). Consequently, many tutors and students are online at least 30 minutes

prior to a session to ensure technical hitches are resolved. The impact is that many distance learners have felt more rather than

Other challenges relate to the demands placed on users of the system compared with face-to-face teaching. For tutors, this has meant more thorough planning, for example, in the organisation and running of group tasks in OSLEs (Dammers, 2009; Falloon, 2011). It has also challenged tutors to communicate and problem solve in a wider range of subjects, including technical ones since university technical support is often not available for sessions which typically occur in the evening and at the weekend (Laubach & Little, 2009). Greater flexibility is also required to adjust and cope with last minute changes due to the technology. Consequently, many tutors have fallen back on the familiar and comfortable broadcast approach to using OSLEs rather than exploiting the interactive group opportunities presented by the tools (Porto, 2006; Butler & Sullivan, 2007; Chatteron, 2010; Falloon, 2011).

For learners too there are challenges. Many stated that even 81 when OSLEs did work, they missed "human interaction" there was still a sense of distance and disconnectedness (Mc-Brien & Jones, 2009; Dammers, 2009; Chatterton, 2010). Learners often found it difficult to accommodate specific times for OSLE meetings when located in different time zones (Skylar, 2009; Falloon, 2011; Abbass et al., 2011) and there was a reluctance to use OSLEs in a public place such as an Internet café (Cornelius & Gash, 2012). Furthermore, learners found it more difficult to engage in dialogue stating that they were too scared to ask questions, lacked knowledge of the subject area or needed time to reflect. Such issues inhibited engagement (Falloon, 2011; McBrien & Jones, 2009). Many compared the dynamic communication in face-to-face learning with that in an OSLE and found it wanting.

The Performing Arts and Online Synchronous Learning

"Performing arts" is an umbrella-term for subjects including performance, drama, dance and their production and management. By nature, interdisciplinary, the boundaries of these subjects are particularly fluid because they call heavily on a range of media, digital arts and emerging technologies (Quality Assurance Agency for Higher Education, 2007). Consistent across most courses are the challenges presented due to the rehearsalbased nature of the subject and the importance of visual communication. Nevertheless, like other subjects, students will spend long periods physically located away from the institution for placement experiences and also for dissertation completion.

There are few examples in areas related to performance. One notable example is in music when trumpet lessons were conducted through Skype (Dammers, 2009). The small study demonstrated that it was indeed possible to teach at a basic level but also that there were limitations especially since the technology did not support the tutor and learner playing together in time. However, it was accepted that:

Synchronous online instruction is likely to expand and sup-114 115 plement music instruction but not revolutionize it. (Dammers, 2009, p. 22). 116

Videoconferencing, however, has been trialled in the per-117 forming arts. The ANNIE (Accessing and Networking with 118 National and International expertise) Project utilised both synchronous (videoconferencing) and asynchronous environments

107

110

111

112

113

71

77

78

79

80

81

82

83

84

91

92

93

94

95

96

100

1 in theatre studies to support research-led teaching and access to
2 national and international experts (Childs, 2003). Challenges
3 included lack of gestural cues due to restricted views, time
4 delays and the difficulty of working with large groups. How5 ever, in both small and large group sessions, the level of learner
6 and tutor concentration was elevated and tutors reported that
7 multi-site tutoring sessions were more focused and democratic.
8 Childs (2003) suggests that the lack of a tutor's physical pres9 ence appeared to make students focus their attention more than
10 in traditional face-to-face sessions.

11

12

13

14

15

22

23

27

29

31

32

33

34

35

36

37

38

39

40

41

44

45

46

47

48

49

50

51

52

53

57

Two other examples report use of videoconferencing for dance in rural areas. The Performance Lab (TPL) in Minnesota used elaborate set ups of equipment including fixed and handheld cameras to enable students' movements to be filmed from a variety of angles. Students liked to "...see themselves being corrected from three dimensions" (Janson, 2004, p. 47) and despite sound delays and loss of visual signal were positive about their experiences and impact on learning (Janson, 2004). In another example, videoconferencing provided opportunities for students to interact with national specialists without having to travel away from the classroom or studio (Parrish, 2008).

Pedagogical Frameworks as Evaluative Tools to Explore Tutor and Student Experiences of Learning in OSLEs

Whilst case studies reviewing OSLE-usage in tertiary education have regularly appeared over the last ten years, it is only recently that pedagogical frameworks and models have been used as tools to evaluate synchronous learning environments. Most notable has been Moore's (1993) theory of transactional distance. Predominantly used in distance education, it considers the "sense of distance" and "disconnectedness" a student feels during the learning process (McBrien & Jones, 2009, p. 3). Although extremely illuminating as the basis for evaluation of studies, some have found this model requires re-thinking especially since technologies such as synchronous online learning environments were not available when the model was originally conceived (Falloon, 2011; McBrien & Jones, 2009).

de Freitas and Neumann (2009) provide an extensive overview of pedagogic strategies which have been or could be broadly applied to OSLE-type technologies. They specifically focus on the Community of Inquiry model of Garrison and Anderson (2003) with its emphasis on interaction, discourse and a collaborative constructivist view of learning and teaching. This conceptual framework has been used extensively to interpret findings in e-learning (Garrison, 2011). The framework proposes three elements which harness the benefits of working online (distance and blended) and address the issues of the isolated learner.

Strongly influenced by the work of Dewey, Garrison defines an online community of inquiry as:

a group of individuals who collaboratively engage in purposeful critical discourse and reflection to construct meaning and confirm mutual understanding. (Garrison, 2011, p. 15).

Garrison and Anderson (2003) believe learning and teaching to be a complex, iterative interplay between individual, personal meaning making and the social environment:

While knowledge is a social artefact, in an educational context, it is the individual learner who must grasp its meaning or offer an improved understanding. (Garrison, 2001, p. 13).

At its heart, for Garrison and Anderson (2003) the educa-

58 tional experience consists of:

- 59 The private personal experience in which the individual is constructing and reconstructing knowledge;
- 61 The social experience in which the individual is refining 62 and confirming their developing knowledge through dis-63 course with a community of learners.

The learning environment, as a consequence, must facilitate individual knowledge construction and meaning-making. It must also provide a supportive social environment in which divergent views, ideas and perspectives can flourish, be explored, investigated, reviewed, reflected upon and challenged. It is to this environment that learners must bring their emergent ideas and knowledge and discuss with other learners in the community.

Over the last decade, the Community of Inquiry framework has been extended and refined (Garrison & Arbaugh, 2007; Garrison, 2011). Currently the three overlapping elements which are the basis for the Framework are:

- Cognitive presence. This addresses how the learning environment supports the student to meet the learning outcomes of any educational experience. At its core is critical thinking and reflection which allows the learner to probe existing knowledge and build upon this to develop new knowledge (Garrison, 2011). This recursive process moves the learner from a state of puzzlement to potential testing of solutions but this is not a linear process and in some cases will not lead to resolution.
- Social presence. This refers to the opportunities available for learners to present themselves as 'real' people in whatever medium of communication is required (Garrison & Anderson, 2003). Indicators of social presence include: interpersonal communication, open communication and cohesive communication (Garrison, 2011).
 - Teaching presence focuses on the design and management of the learning environment, facilitation of critical discourse and correction of misconceptions. Usually the tutor takes the lead in this presence but students too can support the teaching presence.

Although originating from the analysis of text-based online communication, there are now many examples of the CoI being used to understand and evaluate blended learning (Garrison & Arbaugh, 2007). We hoped the Framework would provide the basis for an in-depth exploration of the potential of an OSLE in the performing arts to support learning. The basis of the Framework—the interplay between individual meaning-making and the social environment—is highly suitable for our case studies in the performing arts.

The Study

The aim of the study was to investigate whether, and in what ways, tutors and learners engage with online synchronous learning environments (OSLEs), to further our understanding of the role of OSLEs in learning and to develop practical guidelines. An in-depth, comparative study of tutor and learner experiences of using an OSLE was conducted in order to explore if OSLEs could enhance the learning environment for heavily

112 blended learning courses where tutors and learners were fre-113 quently off-campus.

The study was conducted at Queen Margaret University (QMU), Edinburgh, Scotland, over a period of nine months. QMU is a small institution which gained University title and

moved to a new campus in 2007. Most undergraduate programmes offered at QMU involve four years of study and stu-2 dents typically start such courses from the age of 17 years onwards; each year of study in a programme is referred to as a level. Many of the students participating in this study were 5 located at a distance from the institution at some stage of their 6 programme. Similarly the tutors involved in the study were at 8 times travelling and based away from the institution. So, al-9 though QMU was the physical setting for the study, in reality the OSLE itself was the virtual setting where much of the re-10 search data were collected. 11

The System

The OSLE used during this study was Wimba Classroom 12 version 5 and was hosted on a server provided by Wimba in the 13 United States of America. Wimba Classroom allows learners 14 and tutors to log into a secure, online classroom, where audio 15 16 and digital materials, such as PowerPoints, images, WORD and 17 EXCEL documents, websites, and video clips can be shared and discussed in large plenary groups or in smaller breakout 18 groups. Tutors and students can talk to each other in real time 19 20 through the OSLE interface and can supplement this using a text chat tool. Students can indicate when they wish to ask a 2.1 question, when they understand an explanation, or when they 23 are confused, by selecting an appropriate symbol, for example, a "thumbs-up" or a "thumbs-down". A video of the speaker is 24 25 shown, but it is not possible in this particular OSLE system for videos of other participants logged into the session to be shown 26 27 at the same time. Sessions can be recorded and archived for 28 later use, and either accessed through a URL or downloaded as

- MP3 or MP4 files. Figure 2 provides an example of the Wimba
- 30 interface with a video screen in use. For all three of the case
- 31 studies, students and tutors were introduced to the OSLE early
- 2 in the academic calendar.

Context of Use

Our OSLE was trialled within three programme areas for three very different purposes, as illustrated in **Table 1**.

Method

35 This was a qualitative study and followed a mixed method approach to data collection. A collective case study design 37 (Stake, 2000) was employed which enabled a holistic examination of three very different learning and teaching contexts which were making use of an OSLE within the subject area of performing arts. Qualitative research is recognised as having the strength of generating rich data (Glazier, 1992) and it was anticipated that studying these cases in-depth would enable generalisations from our findings to be applied to a wider 43 population (Stake, 2000; Bryman, 2001), for example, across other performing arts subject areas. Each case was selected purposefully on the basis of relevance to the focus of our research (Gomm, Hammersley, & Foster, 2000). To assist in determining relevance, tutors from five programme areas were invited to complete an online questionnaire at the preliminary 50 stage of the project in order to gather background information about each potential case and cohort, as well as expectations 51 regarding use of the OSLE. Three cases were selected purposefully on the basis of these data. Two were discounted as either

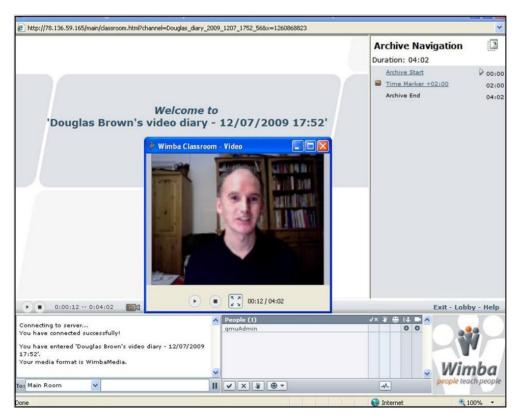


Figure 2. Example of Wimba interface with video screen in use

the tutors did not wish to engage with an OSLE after further discussions and/or felt that the use of OSLE was inappropriate with most students being campus-based.

4 Ethical approval was gained from the institution. Three methods of data collection were employed in order to access a wide range of perspectives regarding use of the OSLE and these were: self-completion questionnaires, the recording of video diaries by participants, and semi-structured interviews. Preliminary, background data were gathered from students and tutors via web-based self-completion questionnaires. For the 10 tutors this related to their anticipated use of the OSLE within 11 their programme area, perceptions regarding the benefits and limitations of using an OSLE tool, and also details of any prior 13 experiences they may have had in using synchronous environ-14 ments. The student questionnaire data provided an indication of 15 their levels of computer skills and experience of synchronous 17 environments generally and also provided an insight into the students' perceptions regarding the introduction and use of the 18 19 OSLE.

Tutors and students were invited to create video diaries within the OSLE about their experiences of using the OSLE. Participants were requested to archive their diaries and to notify the researcher when a diary was available. It was hoped that using the OSLE to record diary accounts would be a convenient way for tutors and students to reflect on their experiences and that using the same OSLE would enable diaries to be created as soon after actual episodes of use as possible, prompting recall of particular features or issues worthy of discussion. The researchers anticipated that gathering audio and visual responses together in a diary form would assist them in gaining a deeper understanding of the phenomenon under investigation, as well as aiding engagement with data.

20

21

2.5

27

2.8

32

33

35

37

38

39

40

41

42 43 Interview data were gathered via the OSLE since it was considered to be convenient for the researcher to meet with the tutors and students in this way for interview, particularly as several participants were away from the institution. It was be lieved that using the OSLE for the purpose of conducting an interview would aid the participants in recalling their experiences of using the OSLE within the learning and teaching context and enable them to demonstrate ideas and opinions more easily. Also it was hoped that using this approach would assist the researcher in experiencing the environment under investigation and developing an understanding of its use. Further information about using OSLEs as a research tool is available elsewhere (Murray & Peacock, 2012).

6 Participation in the research was voluntary and as **Table 1** 7 illustrates, only a small number of students participated. Al-

48 though all four tutors (including the two tutors in case study 2)

49 wished to use the OSLE with their students, some students

50 preferred the telephone and email whilst others lived near to the

51 University and wished for a face-to-face meeting with their tu-

52 tors. Other students used the OSLE but did not opt to be inter-

53 viewed or to record a video diary (see **Table 2**).

Data Analysis

The data analysis was undertaken in two stages. Analysis took place as soon as possible after data were collected to assist subsequent stages of data collection.

First, an iterative and interpretive process of analysis was employed, enabling the value and shortcomings of using an OSLE to be identified from the tutor and student perspectives.

Data were reviewed by two members of the research team to facilitate cross checking and to increase the quality and rigour of the findings (see **Figure 3**).

It was only later that data were interrogated again using the CoI framework for evaluation. In this case, one researcher revisited the data collected and reviewed looking for key themes that resonated with the three elements of the CoI as undertaken in previous studies (Garrison & Arbaugh, 2007).

A full outline of the method and analysis is available elsewhere (Peacock, Murray, Girdler, Brown, Dean, & Mastrominico, 2011).

Findings and Discussions

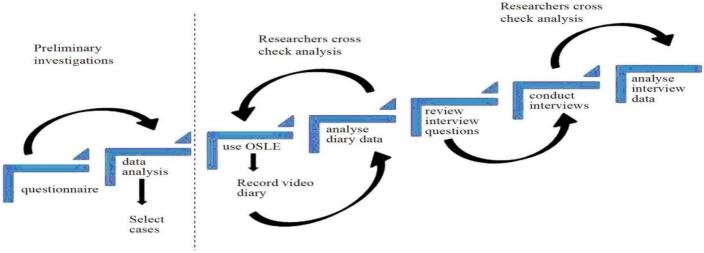
In this section, we report the findings of the study and then discuss them in relation to the Community of Inquiry framework. Our study demonstrates that OSLEs can be used to support learning in three diverse case studies in performing arts. In all three case studies, the tutors and students were positive about using the OSLE and about the role of the OSLE in maintaining contact between students and tutors. For example, use of the OSLE helped maintain, to some degree, the learning connection which had been established in the face-to-face meetings:

I always finished the session feeling that I'd made a connection. There was a certain amount of intimacy there at a distance if you like and therefore it was valuable to use. (Tutor;

85 Case study 1)

Table 1.Context of OSLE use across the three case studies.

Case stu	dy Programme and level of stu	dy Context of use	Tutor group	Student location
1	MA Arts and Cultural Management PG level 2	For conducting mainly one-to-one tutorials and occasional group meetings between tutor and students in order to support dissertation completion.	One tutor (m)	· Greece (n = 1f) · Bahrain (n = 1f) · South Korea (n = 1f)
2	BA (Honours) Drama and Theatre Arts UG year 3	· As a vehicle for students to demonstrate performance rehearsals with peers and tutors who were away from the institution; · As an environment for tutors to provide feedback to students on their performance rehearsals – both individually and in groups.	Two tutors (1f; 1m)	· Edinburgh (n = 7) (5f; 2m)
3	BA (Honours) Performing Arts Management UG year 3	A means of providing one-to-one developmental support for students who were away from the institution on work placement experience.	One tutor (m)	· London (n = 1m) · Edinburgh (n = 2) (1f; 1m)



35

36

37

39

40

41

42

45

46

47

51

52

55

56

57

61

62

65

66

67

68

69

70

Figure 3. Overview of the data analysis process

2

3

5

6

7

10

11

12

13

14

15

16

17

18

19

20

21

22

23

24

2.5

26

27

28

29

30

Table 2.Demonstrating participant numbers for each data collection method.

	Questionnaire	es Vide	eo diaries	Interviews
Tutors	n = 4	n = 3	n = 4	
Students	n = 5	n=4	n = 5	

The participants liked using the OSLE, and this was evident from the very first sessions. They found it was an easy to use, flexible, accessible and convenient tool, providing instant visual and audio communication between tutors and students, reflecting case studies reported in the literature (Porto, 2006; Dammers, 2009; Abbass et al., 2011, Falloon, 2011).

[OSLES will] give us more flexibility. At the moment I have to fit those academic tutorials into a working day… my working day can be really what I want so if a student wants to do a [session] with me at 7 o'clock in the evening, then I'm happy to do that, it's part of my working day. You know, it gives me freedom to plan my week and gives students freedom to plan those academic tutorials… It's just shifting… boundaries shifting, perceptions shifting. I don't see it as making work harder, making it more difficult. I see it as making things easier (Tutor 3; Case study 3).

Moreover, the tutors believed that OSLEs had the potential to change significantly the educational experience for them—it offered a new and more exciting way, of doing the business of education in the 21st century—it was possibly a step-change. Such findings echo case studies previously cited such as Valaitis et al., 2007; Butler & Sullivan, 2007; McBrien & Jones, 2009; Reushle & Loch, 2008. The OSLE was considered to be a more dynamic, interactive, personal, student-centric, and fun learning environment, which could "free participants" from the constraints of the current physical learning environment of the campus in Edinburgh and help them to balance their varied work commitments and study/life responsibilities:

It's been of enormous benefit. Not only the new skills aspect of it which is enormously important, but for me as a human being and the work-life spans. It's given a completely new dimension to my working life which is quite phenomenal really... wherever anyone is in the world to be able to communicate and to teach students, to mentor students and to have that freedom away from the desk which is something we were promised for years would happen, has had a huge effect on my psyche. I feel very free, which is an extraordinary thing to say. I don't feel chained to my desk.. (Tutor 3; Case study 3).

All the tutors referred to the OSLE as empowering learners and perhaps providing learners with some measure of control and responsibility. In case study 2, for example, the tutors described when they first entered the online room whilst they were physically located in Italy and their students in Scotland. The tutors realised that the students had organised their physiccal and online space, determined how they would run the session and how they would work with their tutors. Using the OSLE made the students think about how they wanted to use the tutors to meet the educational requirements for their studies and how they could engage in critical discourse with their tutors to check current knowledge and develop new understanding. This theme of empowerment, noted in other studies such as Olaniran (2006), was noticeable in the two other case studies where the tutors believed that the OSLE gave their learners "a sense of responsibility," deciding when they wanted to contact their tutors and most importantly, what they wanted to discuss. This would provide a springboard for the tutors to facilitate a critical discussion which would allow the learner to refine and confirm their developing knowledge through discourse with themselves and in some cases, other learners. However, for some learners, the tutor noted, this sense of responsibility would take longer to develop than others.

In some cases, as reported earlier in the literature review, the technology did impact on the learning and there was frustration at its lack of robustness and limited functionality. However, the tutors enthusiasm and commitment to using OSLEs remained throughout the study and most worked around the technology, similar to the examples reported in the study by Abbass et al. (2011), and there was an acceptance that the technology was improving significantly and quickly:

as the technology improves the work will reap the benefits of

76

77

81

82

83

85

86

90

94

95

96

97

98

101

102

103

104

109

110

111

1 what we've been discussing, but it's a slow start because that 2 kind of quality holds us back at the moment (Tutor 2a; Case 3 study 2).

Although tutors and students were very positive about using OSLEs, it is important for us, as educators, to know how and in what ways using an OSLE facilitates individual knowledge construction and meaning-making. What, if any, impact did the OSLE have on the students' learning? In the next section we use the three elements of the Community of Inquiry framework as the basis for our evaluation of learning in our three case studies.

Cognitive Presence

20

2.1

23

24

25

2.6

27

28

30

31

32

33

34

35

36

37

38

39

41

42

43

44

45

46

47

48

49

50

51

Not only did the instant audio and visual communication in the OSLE ensure that the strong learning connection made on campus could be maintained but this technology also facilitated dialogue for inquiry and debate which tutors felt supported the students in acquiring high-order knowledge. In two of our case studies, the tutors used the OSLE as a learning space where students could discuss with them and their peers their emergent understanding and engage in debate and sharing:

Sharing... in a way that's what our conversations are about, I'm sharing my thoughts on their work and they were sharing their thoughts with me, but you can share work, you can share images, pictures and desktops. It's a place for sharing quite easily and I think for drama teachers that's probably quite a nice word to hear (Tutor 1; Case study 1).

For the future, as with the video-conferencing case studies cited earlier (Parrish, 2008), it was also anticipated that use of an OSLE would improve access to, and dialogues with, experts which would allow students to interrogate and extend their existing knowledge:

And I suspect this is why the project has been so fascinating, because the doors it opens ... the choices, being able to have students speaking to practitioners all over the world is phenomenal and I suspect that that's... I mean obviously it will be the same in business and any other aspect... health sciences as well, being able to speak to practitioners from all over the world without having to fly them in. Having that access, instantaneous access is pretty amazing (Tutor 3; Case study 3).

The OSLE was also used asynchronously as a reflective tool. Synchronous online learning is often praised for its immediacy of response and faster pace but criticised for reducing the opportunities for reflection, unlike text-based asynchronous communication. In case study 2, working with the archive tool in the OSLE, individual learners could revisit their recordings of performances, reflect upon these, create online reflective video diaries in which they articulated their developing understanding and then use these as a springboard to prepare for discussions with tutors and peers. This helped the learners in the performing arts to see their work as work in progress which they would then move forward with after receiving feedback and reflection:

They have to develop their work in... solitude. They're in a sort of loneliness which provides the chance for them to grow independently, so we need to look at that material maybe afterwards... (Tutor 2b; Case study 2).

The OSLE was supporting both private reflection and public discourse (Garrison, 2011) particularly through the use of the archive tool as explained by Tutor 2a:

the possibility of archiving, revisiting work, storing it, going

60 back and being able to examine in detail, in our own time, in 61 our own place... that's been extraordinarily valuable and has 62 set off a train of thoughts about the potential for the future 63 (Tutor 2a; Case study 2).

In some cases, the OSLE impacted negatively on cognitive presence especially through the requirement for turn-taking when speaking. Participants compared the OSLE with Skype, where turn-taking is not required and where more spontaneous communication is supported:

When I recently used Skype I found ... I didn't have to push a button—they could already hear me and it was a lot more relaxed—it was like you are just in a room chatting instead of having to push the button down ...that way I guess I could make notes as well, instead of having to reach over and press a button—it would be a bit more relaxed (Student 5; Case study 3).

Tutors disliked the turn-taking and felt that they needed the same functionality in Skype where they "...could have those kinds of overlapping conversations that make human conversation human." (Tutor 2a; Case study 2)

Precious time for peer and tutor interaction was also wasted due to the time required to prepare and log into the system:

I know we've had many sessions which took us a good 15 or 20 minutes just to set up things ready to use it in the room, ... (Tutor 2a; Case study 2).

Also, some students and tutors found that the system was not intuitive and the interface was often described as "overwhelming" resulting in less frequent use of the system. Here the student describes trying to archive:

it took me a long time to figure out... how to record because it wasn't clear and as I said the tutorials didn't help because they are like half an hour long—each one of them and you don't know where the information you're looking for is because there are loads of different tutorials and it could take days until I find the information I was looking for. (Student 1; Case study 2).

Such technical issues limited the quality of the discourse (internal and external) and impacted on learning.

In case study 2, where the OSLE was used for performance practice and group sessions, specific challenges emerged; however, for each issue, the tutors found benefits by addressing the challenges:

Physicality constraints.

It was not possible for tutors to make physical corrections of students' poses, such as moving an arm into an alternative position. The tutors initially found this restrictive as stated in the early video-conference examples (Parrish, 2008; Janson, 2004). However, after a few sessions, the tutors altered their communication style and found they could demonstrate the moves through the OSLE.

Constrained performance space due to the camera and what the camera could show.

Tutor 2 recalls that the learners had to remember to organise their performance space for the camera. This meant that ultimately the students limited which aspect of their performance was recorded for feedback through an OSLE. The tutors reminded the students that this was useful experience as they might frequently in the future be working with cameras and not performing for a live audience.

119 Equality of communication with large groups.

120 As stated by Tutor 2a: this needed to be considered in the

121 planning process:

88

89

90

91

92

93

94

95

96

97

98

99

100

101

102

103

104

105

106

107

108

109

If somebody isn't sitting next to the computer, say if you have a group of seven, only one or two people can have their hands on the talk button. If it's a discussion with us it makes life potentially difficult if you wish to interject or how do you put your hand up? Do you physically put your hand up? ...but again if your colleagues are sitting in a place where they can't see you... there are difficulties... (Tutor 2a; Case study 2).

Social Presence

10 11

13

14

15

16

17

18

19

21

23

24

25

27

28

29

30

31

32

33

34

35

36

37

38

39

41

42

43

44

45

46

47

48

49

50

51

52

53

54

The ability to see and talk with the tutor or students instantaneously was crucial for all: they could see each other as 'real' people with whom they could discuss their work, their ideas and their developing understanding:

We felt good about the session—it was certainly good to connect and see each other and speak to each other. In a way it was like a phone call, but was a wee bit more personal if you like (Tutor 1; Case study 1).

The immediacy of the communication link allowed the tutor to check directly if their message had been understood and to probe further or progress the discourse as appropriate, mirroring findings reported in the Annie project (Childs, 2003) and Abbass et al.'s case study (2011). It seemed that the sessions had enhanced the working relationship, maybe through helping the tutors gain a better insight into the learners' environment and getting "a sense of their students as people" (Tutor 1; case study 1). Tutor 1 discusses the impact of talking to his students when they were celebrating New Year in South Korea, or experiencing the riots in Athens; it provided him with a sense of where his students were and what they were experiencing.

These discussions were also relevant to their area of study.

The facility to hear and see instantaneously also differentiated the OSLE from other forms of communication, such as telephone or email: "it helps to use your visual senses as well as just listening" (Tutor 1; Case study 1). In most cases the immediacy and visual/audio communication channels helped build and maintain social presence:

I can use email to ask his ideas, but when I'm using Wimba he can explain his ideas ... why should I go ... how could I... It's different, he can use paper and he can use the letter, but when he speak to me and we seeing faces, with the smile, then it's more... we're close and it's helpful using Wimba with the movie (Student 3; Case study 1).

Using the OSLE also helped to remind the students of working and studying in an educational environment. It removed the disconnectedness often referred to in distance learning programmes, reinforcing what was expected of them as students studying at a university and their responsibilities to other learners. However, the technology could become a barrier to learning and disrupt the development of social presence. In all three cases, technical challenges were experienced, most notable of which was poor video and audio quality:

The quality issues ... they're off-putting. You don't want to be looking at blurry images or not be able to make out half the words, to struggle to hear what your colleagues or lecturers or the performers in the space are saying or doing, makes the whole exercise somewhat redundant. (Tutor 2a; Case study 2).

55 The quality was very poor and her video appeared for one 56 second only. The sound quality was also very poor (Tutor 3; 57 Case study 3).

Although Abbass et al. (2011) state that there is little research evidence that using web-conference technology causes 60 learner anxiety, some of our learners did not relish the idea of 61 seeing themselves on a video. Furthermore, after discussions 62 with students, tutors became very aware that they could be 63 talking with students in their bedrooms since this was where 64 students' computers were often located. For some this could be 65 a barrier to using OSLEs:

You are coming into someone's space and you're aware of, you know, that you might have a bedroom or sitting room that's piled high with things. You know, you wouldn't necessarily invite someone into that... you'd have a good old tidy ...it's pretty much going into someone's personal space. (Tutor 3; Case study 3).

Tutor Presence

Throughout the interviews and in the diaries, the four tutors continuously reflected on how use of the OSLE impacted on the way they worked with their learners and how they organised the learning environment. They were considering if, and in what ways, the OSLE affected "teaching presence" and more precisely how it changed their role from lecturer to facilitator. As Cornelius and Gash state:

79 Teachers taking on the challenge of virtual classrooms 80 should be prepared to be unsettled by the experience; they need 81 to be ready to question and reflect on their practice..." (Corne-82 lius & Gash, 2012, p. 4).

We have summarised our tutors' reflections into three sections, mirroring the three indicators used by Garrison and Anderson (2003) to describe tutor presence.

1) The design and organisation of the learning environment

Tutors particularly reflected on how the OSLE impacted on:

Preparation. In Falloon's study (2011), tutors were not sufficiently prepared for the online environment and so read from notes and did not plan for interactive sessions. In comparison, our tutors to support student learning prepared and organized highly interactive sessions and tasks, often mirroring the "practical inquiry" model suggested by Garrison (2011). Students were expected to ask, answer, challenge, respond and debate as in their face-to-face sessions. In case study 1, the tutor would send comments on drafts of the dissertations and then plan how he would probe the students' understanding. In case study 2, the tutors explained what they wanted the sessions to achieve but the students determined how they wanted to use the OSLE for this. Also, because the students already knew each other and their tutors, there was less time required for the 'participatory moves' so common in asynchronous communication where by posts are made to establish a learner's presence (Paulus & Phipps, 2008). However, in the first few sessions, tutors were unprepared for the technical issues that they needed to handle and troubleshoot (as noted in previous case studies), for example, explaining to students how to activate their webcams.

• Pacing. Tutors became increasingly aware that working in the online environment was very demanding: it was more intense and required more concentration mirroring other studies such as the Annie project (Childs, 2003). Therefore, tutors would ensure that the length of sessions was carefully organized with, if necessary, breaks and break-out sessions.

116 2) The facilitation of discourse

Reflecting their approaches to learning and teaching, in all three case studies it could be seen that the tutors had planned

65

66

73

78

95 96

100

101

102

105

that the OSLE sessions should support various types of dialogue enabling the development of social and cognitive presences (Garrison, 2011). Often sessions would start with general conversations, for example about the weather, but this would rapidly progress to focussed discourse about their studies. In essence the discussions would move through and between the four types of dialogue outlined by Burbules (1993): casual conversation; inquiry; debate and instruction, even in case study 3.

All of the tutors had assumed that the OSLE technology would be an easy medium to facilitate sustained discourse with their students and one in which the learners would be happy to use for discussion. They were, however, surprised and unprepared when the students were initially uncomfortable at using the technology for learning. The learners were looking to the tutors to "... lead them into the OSLE and make them feel comfortable" (Tutor 1; Case study 1). Thus, in their interviews, the tutors started to reflect upon their communication skills which had been developed and honed in the more traditional face-to-face learning environment and considered how they needed to refine these for the online synchronous learning environment:

it's different than a classroom and it can throw up some different useful pointers to your own communication and lecturing skills (Tutor 1; Case study 1).

3) Direct instruction

10

12

15

16

17

18

19

20

21

22

23

24

25

26

27

28

29

30

31

32

33

34

35

36

37

39

40

41

42

43

44

45

47

48

51

52

In the three very different case studies, the tutors wanted to use the OSLE as a tool to correct misconceptions and misunderstandings. Most felt that the OSLE was much better at this than other synchronous alternatives such as Skype, or the telephone, or asynchronous options such as email. Nevertheless, the tutors realised that the OSLE impacted on how they tutored students; it was important that communications were more precise and less verbose:

Probably the main aspect of learning that comes up here is about communication skills and lecturing skills. The talking skills, the listening skills. and that is because it is similar to the classroom situation, but the pace is quite different and so you find that you need to express yourself perhaps a bit more clearly, or consider what you're saying a bit more because feedback does come back and they can ask you questions (Tutor 1; Case study 1).

Also, as mentioned earlier, tutors had to convey information which they would normally support with non-verbal communication or physical correction, for example, tutors in case 2 had to explain how an arm needed to be moved and to demonstrate whereas in the face-to-face environment they would have been able to physically move the learner's arm.

All the tutors considered that working through the OSLE had impacted on the way they worked in face-to-face sessions. This is known as the "reverse impact" phenomenon (Cornelius & Gash, 2012) whereby improving approaches to learning and teaching online leads to enhancements in face-to-face learning environments.

Limitations

Our small collective study had limitations such as low levels of student participation at each stage of the data collection as well as technical issues in using the OSLE which impacted on data collection in relation to the creation of video diaries. These are described elsewhere (Peacock, Murray, Girdler, Brown, Dean, & Mastrominico, 2011). Such small numbers meant that we could not do justice to the notion of exploring a true community of inquiry as outlined by Garrison and Anderson (2011) and thus, can only hint at the possibility of the role of an OSLE in supporting a group of learners engaging in critical discourse and reflection.

The CoI framework nevertheless provided us with an evaluative tool that demonstrates the learning that had been supported when using the OSLE. However, one notable exception was the lack of consideration by the Framework to multi-modality which perhaps reflects the development of the CoI from asynchronous online discussions. However, the theory of multi-modality would seem highly applicable to OSLEs (de Freitas & Neumann, 2009). As reported by McBrien & Jones (2009), this issue was raised by a tutor who stated:

one [problem] was the confusion that resulted from too many simultaneous interactions such as audio, typed chat, and white-board/PowerPoint or group questions that could be answered using emoticons, Yes/No, or multiple choice responses. (McBrien & Jones, 2009, p. 29).

This is echoed in our study:

There's a lot to look at and I felt like I was an air traffic controller where I had to look out the window, or in this case look at the students and looking could mean communicating with the students as well as keep an eye on all the buttons and gadgets... (Tutor 1; Case study 1).

Future work on OSLEs will certainly need to explore this area in more depth. It is also suggested that the 34-item Community of Inquiry framework survey instrument could be used amongst others to interrogate data in future studies (Garrison, 2011).

Conclusion

Online synchronous learning environments are an emerging and rapidly advancing technology which have potential to connect our learners and tutors wherever they may be and whatever their personal responsibilities and commitments. Our findings concur with many other case studies that OSLEs can offer a lively, personal and dynamic learning space. For our rehearsalbased case study 2, the use of the OSLE echoed many of the findings of the ANNIE project and video-conference projects within dance but each of the challenges could be addressed and positively so. However, use of the OSLE also had an unexpected benefit since it allowed students to record their rehearsals and then watch these alone and/or with their tutors, supporting both personal reflection and social discourse. Tutors also felt that the OSLE gave the learners vital experience of working in a different media which was essential for students in drama reflecting the fluidity of the subject and importance of technology:

Certainly for drama students working with media, especially new media for our particular specialism which is in Contemporary Performance, looking at experimental and often hybrid performance forms which involve multi-media work, it's very important indeed, so getting them to become hands-on and empowered with technology which allows them to manipulate media, manipulate the way they present themselves in media, learn how that impacts on their performance work and how they can mix and play with technology within their live work, is very exciting indeed which is one of the things which led us to

115 very exciting indeed which is one of the things which led us to 116 want to be a part of this project in the first place. As a result, 117 the students this year have had a much more fluid relationship

18 with technology. (Tutor 2a; Case Study 2).

By using the CoI framework, we could explore in greater

depth the potential of an OSLE to support learning in the performing arts. The basis of the framework—the interplay be-2 tween individual meaning making and the social environment— 3 was highly suitable for our subjects. We found that the OSLE provided a convenient and easy to use tool, which enabled our tutors to reach out to their learners and develop a strong social presence, supporting learning wherever the students and tutors were physically located. The framework also helped us to see 8 some of the issues where the OSLE challenged learners and tutors, for example, not everyone liked the video option, while 10 the variable quality of the audio and video meant that the OSLE 12 sometimes restricted social presence. The turn-taking necessary 13 to avoid audio "squeal" also limited spontaneous debate and discussion where a community could probe a learner's emer-14 gent understanding. Exploring the tutor presence with regard to 15 16 the CoI was particularly useful since it provided structure to interrogate our findings and supported the development of guidelines for using OSLEs which are available elsewhere (Murray & Peacock, 2011).

17 18 19 Research in this area is still in its infancy (Skylar, 2009). We 20 suggest that further studies are needed to explore additional 21 22 ways in which OSLEs can be used to support learning and teaching, especially in other subject areas, and potentially in 23 conjunction, with a wider range of media, such as mobile tech-24 nologies. It is also recommended that longitudinal studies are 2.5 undertaken which can chart the development of a more com-27 plex understanding of OSLEs and their role in the learning and teaching process. Furthermore, one of the most challenging areas 28 will be the use of OSLEs or equivalent for merging face-to-face 29 and online students in the virtual and physical classrooms.

Acknowledgements

The authors would like to thank all those who have contrib-31 uted towards this project. In particular, we would like to thank 32 our funders, PALATINE, the Higher Education Academy Sub-33 ject Centre for Dance, Drama and Music, as well as the students 34 and tutors at Queen Margaret University who have generously 35 given their time to participate in this study. We would also like 36 to thank colleagues at the Higher Education Academy (HEA), 37 the Joint Information Systems Committee (JISC), and the Re-38 gional Support Centre (RSC) Scotland North and East, who 39 have provided valuable guidance and support. We especially 40 41 extend our thanks to all those who attended the dissemination event 'Crossing Virtual Boundaries-Teaching and Research 42 43 with Online Synchronous Learning Environments' at the e-Sciences Institute, Edinburgh on 10th June 2011. Finally, we would 44 45 also like to thank Dr Kate Morss and our colleagues in the Centre for Academic Practice at QMU for their continued support.

REFERENCES

- Abbass, A., Arthey, S., Elliott, J., Fedak, T., Nowoweiski, D., Markovski, J., & Nowoweiski, S. (2011). Web-conference supervision for advanced psychotherapy training: A practical guide. *Psychotherapy*, 48, 109-118. doi:10.1037/a0022427
- Browne, T., Hewitt, R., Jenkins, M., Voce, J., Walker, R., & Yip, H. (2010). 2010 Survey of technology enhanced learning for higher education in the UK. URL (last checked 26 August 2012).
 - http://www.ucisa.ac.uk/~/media/groups/ssg/surveys/TEL%20survey%202010 FINAL
- Bryman, A. (2001). Social research methods. Oxford: Oxford University

- Burbules, N. (1993). *Dialogue in teaching: Theory and practice*. New York: Teachers College Press.
- Butler, J., & Sullivan, M. (2007). Pitfalls, perils, and profound pleasures of live elearning. *Distance Learning*, *4*, 31-36.
- Carbonaro, M., King, S., Taylor, E., Satzinger, F., Snart, F., & Drummond, J. (2008). Integration of e-learning technologies in an interprofessional health science course. *Medical Teacher*, 30, 25-33. doi:10.1080/01421590701753450
- Chatterton, P. (2010). Designing for participant engagement with black-board collaborate. URL (last checked 26 August 2012). http://www.jisc.ac.uk/media/documents/programmes/elearning/Collaborateguidance/Blackboard%20Collaborate%20Good%20Practice%20Guide.pdf
- Childs, M. (2003). E-tutoring in synchronous and asynchronous environments. *Interactions Journal*, 7. URL (last checked 26 August 2012).
 - http://www2.warwick.ac.uk/services/ldc/resource/interactions/archive/issue20/childs
- Cornelius, S., & Gash, D. (2012). How do you know if anyone is there? Questions from teachers new to virtual classrooms. *Educational Developments*, 13, 1-7.
- de Freitas, S., & Neumann, T. (2009). Pedagogical strategies supporting the use of synchronous audiographic conferencing: A review of the literature. *British Journal of Educational Technology*, 40, 980-998. doi:10.1111/j.1467-8535.2008.00887.x
- Dammers, R. (2009). Utilizing Internet-based video conferencing for instrumental music lessons. Applications of Research in Music, 28, 17-24. doi:10.1177/8755123309344159
- DiMaria-Ghalili, R. A., Ostrow, L., & Rodney, K. (2005). Webcasting: A new instructional technology in distance graduate nursing education. *Journal of Nursing Education*, 44, 11-18.
- Falloon, G. (2011). Making the connection: Moore's theory of transacttional distance and its relevance to the use of a virtual classroom in postgraduate online teacher education. *Journal of Research on Technology in Education*, 43, 187-209.
- Garrison, D. R. (2011). *E-learning in the 21st century. A framework for research and practice*. (2nd ed.). London: Routledge.
- Garrison, D. R., & Anderson, T. (2003). E-Learning in the 21st century: A framework for research and practice. London: Routledge/Falmer. doi:10.4324/9780203166093
- Garrison, R., & Arbaugh, J. (2007) Researching the community of inquiry framework: Review, issues, and future directions. *The Internet and Higher Education*, 10, 157-172.
 doi:10.1016/j.iheduc.2007.04.001
- Glazier, J. D. (1992). Qualitative research methodologies for library and information science: an introduction. In J. D. Glazier, & R. R. Powell (Eds.) *Qualitative research in information management* (pp. 1-13). Englewood, CO: Libraries Unlimited.
- Gomm, R., Hammersley, M., & Foster, P. (2000). Case study and generalization. In R. Gomm, M. Hammersley, & P. Foster (Eds.), *Case study method* (pp. 98-115). London: Sage.
- Janson, M. (2004). Distance makes the dancer grow stronger. Dance Teacher, 26, 46-48.
- JISCinfoNet. (2012). Effective use of virtual learning environments. URL (last checked 1 September 2012). http://www.jiscinfonet.ac.uk/InfoKits/effective-use-of-VLEs
- Laubach, M., & Little, L. (2009). Trials and triumphs: piloting a web conference system to deliver blended learning across multiple sites. Journal of the Research Centre for Educational Technology, 5, 56-67
- McBrien, J., & Jones P. (2009). Virtual spaces: Employing a synchro-nous online classroom to facilitate student engagement in online learning. *International Review of Research in Open and Distance Learning*, 10, 1-17.
- Murray, S., & Peacock, S. (2011). Recommendations and guidelines for tutors using online synchronous learning environments (OSLE). URL (last checked 29 August 2012).

- http://www.qmu.ac.uk/palatine/documents/KeyRecommendations.pdf
- Murray, S., & Peacock, S. (2012). The video diary as a method of data collection in qualitative educational research. *International Journal of Qualitative Methods*. In progress.
- Olaniran, B. (2006). Applying synchronous computer-mediated communication into course design: some considerations and practical guides. *Campus-Wide Information Systems*, 23, 210-220. doi:10.1108/10650740610674210
- Ostrow, L., & DiMaria-Ghalili, R. A. (2005). Distance education for graduate nursing: one state school's experience. *Journal of Nursing Education*, 44, 5-10.
- Parrish, M. (2008). Dancing the distance: iDance Arizona videoconferencing reaches rural communities. Research in Dance Education, 9,
 - 187-208. doi:10.1080/14647890802087811
- Paulus, T., & Phipps, G. (2008). Approaches to case analyses in synchronous and asynchronous environments. *Journal of Computer-Mediated Communication*, 13, 459-484.

doi:10.1111/j.1083-6101.2008.00405.x

- Peacock, S., Murray, S., Girdler, S., Brown, D., Dean, J., & Mastrominico, B. (2011). An exploration of learner and tutor experience in using online synchronous learning environments (OSLEs) across disciplines within the School of Drama and Creative Industries. URL (last checked 26 August 2012).
 - http://www.qmu.ac.uk/palatine/documents/OSLE.pdf

- Porto, S. (2006). Synchronous online conferencing. DE Oracle @ UMC. URL (last checked 26 August 2012). http://deoracle.org/online-pedagogy/synchronous-communication/synchronous-conferencing.html
- Quality Assurance Agency for Higher Education (2007). Drama, dance and performance. URL (last checked 26 August 2012). http://www.qmu.ac.uk/futurefocus/EmployabilityProfiles/Dance%20 Drama%20and%20Performance%20Employability%20Profile.pdf
- Rogoza, C. (2007).Wimba live classroom. A case study of diffusion of innovation. *Distance learning*, 4, 48-56.
- Rushle, S., & Loch, B. (2008). Conducting a trial of web conferencing software: Why, how, and perceptions from the coalface. *Turkish On-line Journal of Distance Education*, 9, 19-28.
- Stake, R. (2000). Case studies. In N. K. Denzin, & Y. S. Lincoln (Eds.), Handbook of qualitative research (2nd ed., pp. 435-454). Thousand Oaks, CA: Sage.
- Skylar, A. (2009) A comparison of asynchronous online text-based lectures and synchronous interactive web conferencing lectures. *Issues in Teacher Education*, 18, 69-84.
- Valaitis, R., Akhtar-Danesh, N., Eva, K., Levinson, A., & Wainman, B. (2007). Pragmatists, positive communicators, and shy enthusiasts: Three viewpoints on web conferencing in health sciences education. *Journal of Medical Internet Research*, 9. URL (last checked 26 August 2012). http://www.jmir.org/2007/5/e39